
SKYROOF

PERCEIMATIC PERCEIMATIC LAS









INDEX



PRESTIGE 10


PLUS & COMPACT 28



SKYROOF SERIES

Get over the limits and meet the Skyroof family. You can choose Skyroof to suit your needs and desires with unlimited personalization.

09






MAX DIMENSIONS

| Projection* (freestanding) | 691,3 cm |
|----------------------------|-----------|
| Width | 400 cm |
| Snow Load (max) | 268 kg/m² |
| Max. Open Space | %79 |
| | |

^{*2,8} cm bracket width needs to be added for wall mounted installe

OPTIONS

| Lighting | Perimeter Lighting (|
|----------|----------------------|
| Panels | Insulated |
| Colour | Dual Colour |




Skyroof Prestige manufactured with four pillars up to a projection measure of 579,9 cm. Above this, one more pillar needs to be added for each of projection sides. The projection measure changes in multiples of 27,9 cm.

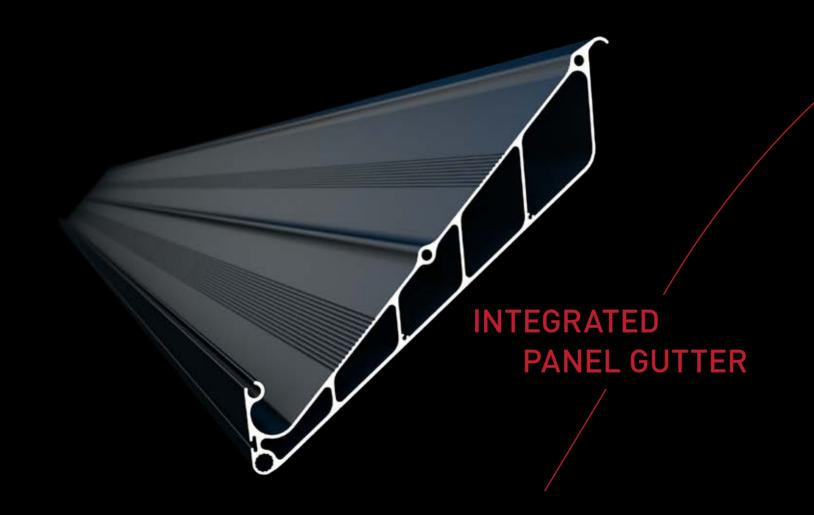
PANEL MOVEMENT

Retraction Movement

The retractable ceiling of Skyroof Prestige provides an open roof space of %79 of the total covered area, due to the synchronised movement of the creatively designed panels.

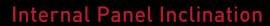


This special synchronized movement is the newest technological system, allowing simultaneous retraction of all panels.

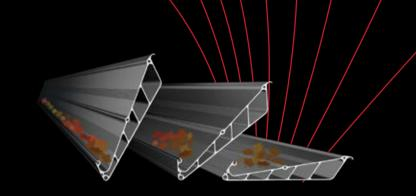


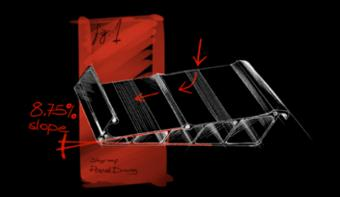
Stay Clean

The elliptical chamber on the top side of the panel prevents the accumulated materials falling into your indoor space during the panel rotation.




A 8.75% internal inclination on the top of the panels ensures perfect drainage by preventing water accumulation on the system.





CLIMATE CONTROL









sulated

Insulated Panels

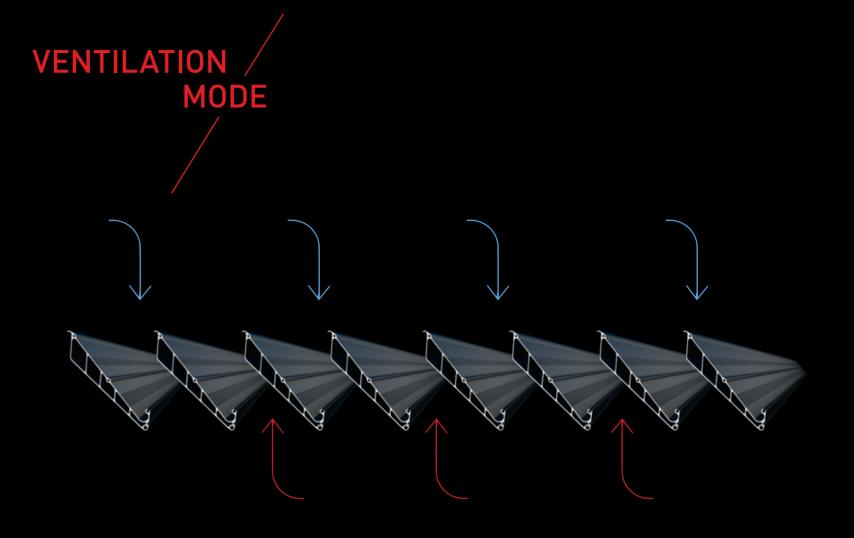
Panels can be filled with Polyurethane Foam which provides extra comfort. It significantly helps to reduce condensation.



Standard

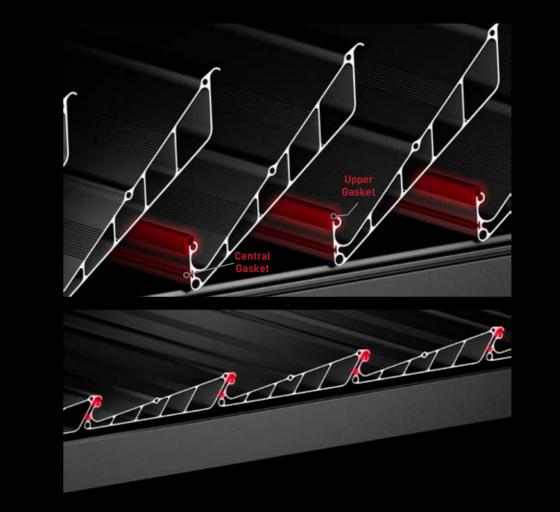
Air Tunnels

The panel structure provides certain level of insulation.



'MY' button on your remote control allows you to refresh the air with a single touch and provide fresh air in to the room; while "Connexoon" feature supports creating your own ventilation scenario via your smartphones.

MULTI-SEALING / **SYSTEM** Synchronized moving panels simultaneously presses the gaskets located on the integrated beams and thus ensure maximum insulation during the closing movement.



Panel Interlock

Thanks to the synchronous closing movement of the panels, the gaskets on the panels are clamped together at the same time and a complete insulation is provided between the panels.



SKYROOF /PLUS

The Plus series are perfect choice in all weather conditions.
It's strong, it's powerful, it's multifunctional, it's modular to cover large areas.




MAX DIMENSIONS

| Projection* (freestanding) | 799 cm |
|----------------------------|-----------|
| Width | 450 cm |
| Snow Load (max) | 336 kg/m² |

*2.8 cm bracket width needs to be added for wall mounted installar

OPTION

| Lighting | Linear Lighting Perimeter Lightin |
|----------|--------------------------------------|
| Panels | Insulated |
| Colour | Dual Colour |



The Plus series is manufactured with four pillars up to a projection measure of 587,5 cm. Above this, one more pillar needs to be added for each of projection sides. The projection measure changes in multiples of 17,6 cm for both series.



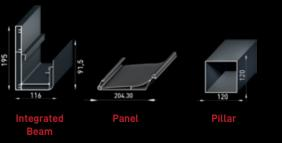
MAX DIMENSIONS

| Projection* (freestanding) | 512,3 cm |
|----------------------------|-----------|
| Width | 350 cm |
| Snow Load (max) | 203 kg/m² |

^{*2,8} cm bracket width needs to be added for wall mounted installation


OPTIONS

| Lighting | Perimeter Lighting (or |
|----------|------------------------|
| Colour | Dual Colour |

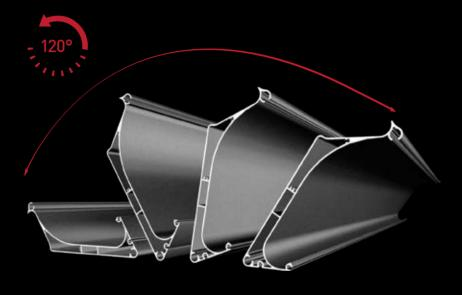


The projection measure changes in multiples of 17,6 cm.





The motorized roof consists of rotatable aluminium panels. Palmiye's revolutionary design allows the panels at any angle up to 120 degrees seamlessly manner.



End-Point-Centered Rotation

This special rotating technology with its distinguished features provides many advantages like integrity, stability and sealing by means of end-point-centered operating structure and high pressured power system.






Insulated Panels


Panels can be filled with Polyurethane Foam which provides extra comfort. It significantly helps to reduce condensation.











Air Tunnels

The panel structure provides heat and sound insulation and reduces condensation levels due to the thermal break.














PERIMETER LIGHTING



LED strips are integrated into the gutter profile.Available on all series.

LINEAR LIGHTING



- > LED lightings are modules are positioned into the blades.
- > Plus series only.





CONNEXOON

Designed to easily control your product wherever you are in the world, despite the weather changes you can remotely activate your products accordingly.

Compatible with iOS and Android smartphone systems. You can assign multiple functions through created scenarios, you can give a one-touch command.

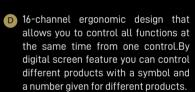








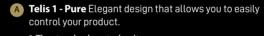




FLOOP 2



E Functional design that allows the adjustment of the illuminations to the desired level with the Roller feature.



* The standard control unity.

B Telis 1 - Lounge Elegant design with black color.

C Telis 1 - Patio IP 66 water-proof feature for outdoor use.



MULTI CHANNEL OPTIONS

Telis 1 is remote control with 1 channel, while the Telis 4 has got 5 channels. Telis 4 option is available for Pure, Lounge, Patio, RTS Lounge Roller and RTS Pure Roller.









Blinds and Awnings

Louvers

Glass Systems




COLOUR OPTIONS

Choose your colour or colour combinations (dual colour). We coat our profiles with electrostatic powder paint using advanced Nanotechnology.

Colour Combinations

Panels can be painted with different colours than the main structure.



PLUS&COMPACT



INTEGRATED BEAM / & DRAINAGE SYSTEM

The integrated beam is the main carcass of the whole Skyroof system. All loads are shared equally to its structure. It also features as integrated gutter for drainage system.

Distribution Pieces

The distribution pieces route and accelerate the water through the pillars.

Water Blocking Barrier

The barrier blocks water to run inside the air tunnels.



Integrated Drainage System

The hidden section of the drainage system is ingeniously integrated.



Specially designed aluminum panels guide the water through integrated gutters on all sides.

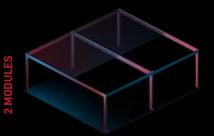


Water evacuates from the pillar.


MODULARITY

SKYROOF offers a wide variety of modular construction possibilities by means of its flexible and compact structural design.

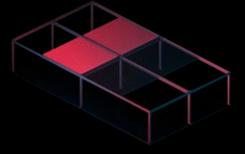













2-Module-Connector

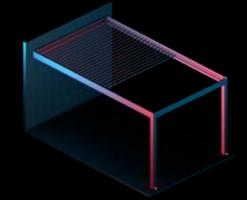


4-Module-Connect



APPLICATION / TYPES


































































5-YEAR VARRANTY

All our products have up to 5 years guarantee for the construction and motor. The electronics and remote controls are guaranteed for



